# twgaze

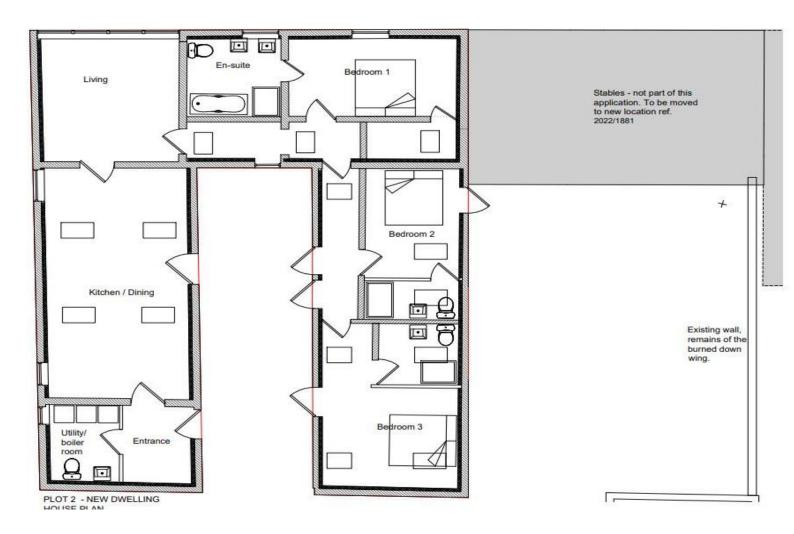


Barn at Boundary Farm Long Lane Winfarthing IP22 2EY

Offers over :£170,000





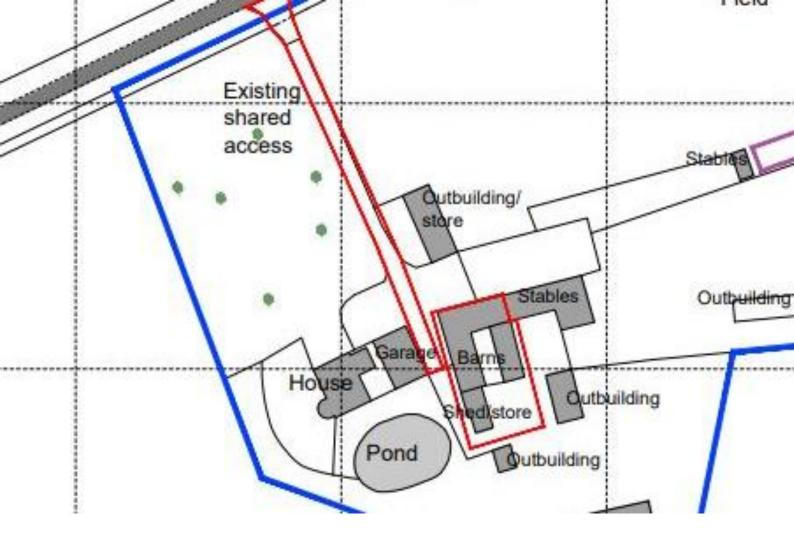


- Development opportunity for a range of barns for conversion to a single dwelling
- Finely timbered throughout
- Single storey
- Peaceful edge of village location

#### Location

Winfarthing is a semi-rural village located just off the B1077 between Old Buckenham and Diss, with the later just 5 miles away and having an excellent range of facilities including schooling to sixth form level, local and national shops and various sports clubs (rugby, tennis, football and golf course to name a few). Transport links are good with Diss having a mainline rail service on the Norwich to London Liverpool line (journey time of 90 minutes), Norwich itself is just 20 miles away and the A11 giving a swift route to Newmarket and Cambridge is 5 miles away. This is an attractive property in a semi-rural position combining the country lifestyle with easy access to facilities.





## The Scheme

Planning Consent has been passed by South Norfolk Council under planning **reference 2023/1703** on the 21st August 2024. The conversion must be completed within three years of this date.

## **Outside**

The brick built and timber framed barn and associated outbuildings are positioned in the corner of the plot and will possess excellent views and a good degree of sunshine across the south facing garden central courtyard. Please note that the side and rear boundaries have been staked out, please contact the sales office for further information The barn will be sold with a right of way along the existing driveway.

## **Services**

Mains electricity is already connected to the property.

# How to get there

What3words: ///struggle.airfields.advising

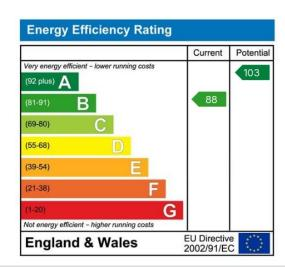
## **Viewing**

Strictly by appointment with TW Gaze

## Freehold

Council Tax Band: TBC

Ref: 2/19674/KH



#### Important Notice

TW Gaze for themselves and for their Client give notice that:-

I. The particulars have been prepared to give a fair description for the guidance of intending purchasers and do not constitute part of an offer or contract. Prospective purchasers and lessees ought to seek their own professional advice. 2. All descriptions, dimensions, areas, distances, reference to condition and necessary permissions for use and occupation and other details are given in good faith but should not be relied upon as statements or representations of fact. The text, photographs and plans are for guidance only and are not necessarily comprehensive. 3. No person in the employment of TW Gaze has any authority to make or give any representations or warranty whatever in relation to this property on behalf of TW Gaze, nor enter into any contract on behalf of the Vendor. 4. No responsibility can be accepted for any expenses incurred by intending purchasers in inspecting properties which have been sold, let or withdrawn. 5. It should not be assumed that the property has all necessary planning, building regulation or other consents. 6. TW Gaze have not tested any service, equipment or facilities.

While we endeavour to make our sales particulars accurate and reliable, if there is any point which is of particular importance to you, please contact this office and we will be pleased to check the information for you, particularly if contemplating travelling some distance to view the property.



For illustrative purposes only. NOT TO SCALE.

This plan is the copyright of TW Gaze and may not be altered, photographed, copied or reproduced without written consent.

10 Market Hill Diss Norfolk IP22 4WJ

t: 01379 651 931

33 Market Street
Wymondham
Norfolk NR18 0AJ
t: 01953 423 188

rural@twgaze.co.uk www.twgaze.co.uk

